
G.A.T.E.S. 2 EDUCATION

Our theme this month is: STORYTELLING




PRESCHOOL HOMEWORK This homework book belongs to:

MNO 5 Diamonds Blue

G.A.T.E.S. 2 EDUCATION LOOK & Find : The Letter M

Find the pictures and color them in. Check off each picture below as you find it.






G.A.T.E.S. 2 EDUCATION L®K & Find : The Letter N

Find the pictures and color them in. Check off each picture below as you find it.







G.A.T.E.S. 2 EDUCATION L®K & Find : The Letter 0

Find the pictures and color them in. Check off each picture below as you find it.

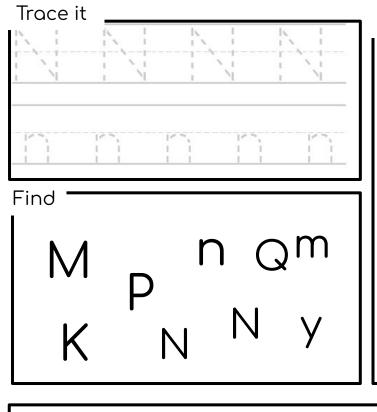




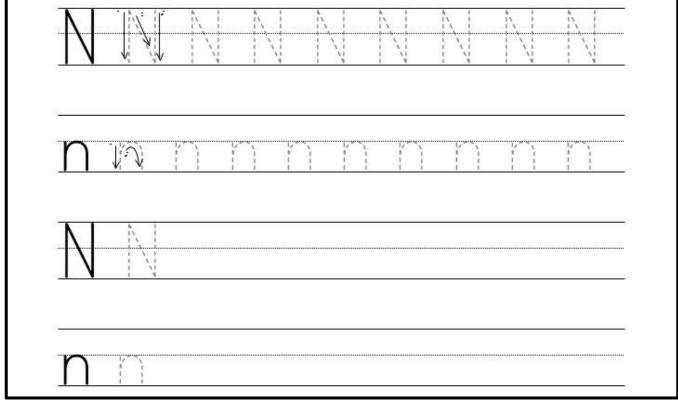
G.A.T.E.S. 2 EDUCATION The Letter M m




G.A.T.E.S. 2 EDUCATION The Letter N n








G.A.T.E.S. 2 EDUCATION The Letter O o



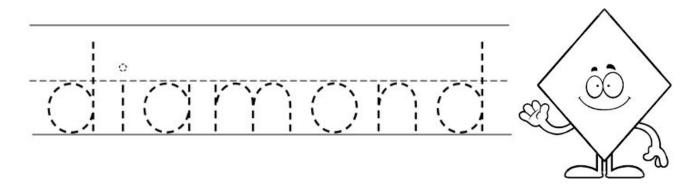
G.A.T.E.S. 2 EDUCATION

Fun with Diamonds

Practice the diamond shape by coloring, tracing, connecting the dots, and finally, draw your own!



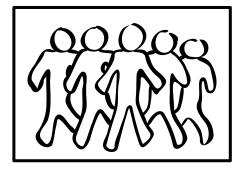
Write the name of the shape:



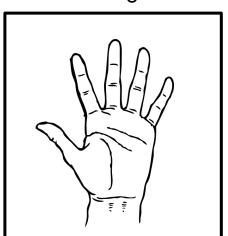
G.A.T.E.S. 2 EDUCATION THE NUMBER 5 <u>CINCO</u>

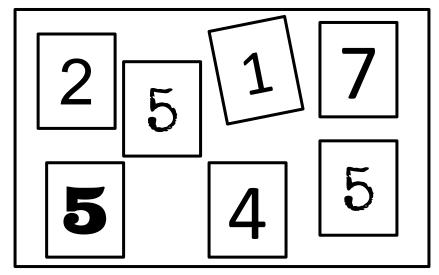
Color 5 People:

Circle the Number 1:



Count 5 Fingers:

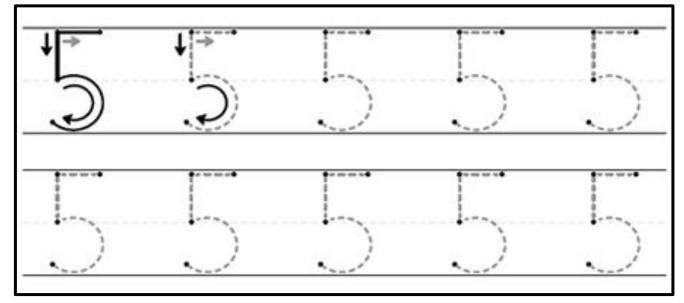




Trace to Connect the Number 5 to the Word Five

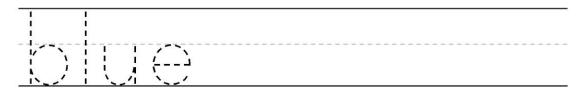



Trace the Number 5:



G.A.T.E.S. 2 EDUCATION The Color BLUE / AZUL

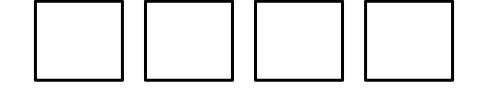
Trace the word **BLUE** and then write it on your own:





Draw something else that is <u>BLUE</u>

Cut out the letters and paste to make the word <u>BLUE</u>



BLUE

G.A.T.E.S. 2 EDUCATION Rhymes and Stories

Little Miss Muffet BY MOTHER GOOSE

Little Miss Muffet
Sat on a tuffet,
Eating her curds and whey;
Along came a spider,
Who sat down beside her,
And frightened Miss Muffet away.



Cut and paste the pictures below in the right order to retell the nursery rhyme!

1	2	3	4
First	Then	Next	Last

